



Table of Contents

CONTACT INFORMATION	2
Getting Started	3
How do I log into the portal to enroll in or waive the Tulane University sponsored Student Health Inst (T-SHIP)	3
How do I enroll?	3
How do I enroll my dependents? (Remove if there isn't dependent coverage)	3
Waiving T-SHIP Coverage	4
How do I waive?	4
Can I cancel the waiver form?	4
If I waive, but then lose my coverage, can I enroll in T-SHIP or enroll my dependents if they lose cover	age? 5
Once enrolled, can I cancel? Get a refund?	5
How do I submit a Termination of Coverage Request?	6
Where can I get more information about my plan?	6
Have changes been made to this year's plan?	6
Am I still covered while traveling? When studying abroad?	7
Am I still covered after I graduate?	7
What other services are available to me through my T-SHIP?	8
APPENDIX	9
Qualifying Life Event Screenshots	9
Termination of Coverage Screenshots	12

1



CONTACT INFORMATION

Answer Needed	Who To Contact	Contact Information
Enrollment, coverage, or service concerns	Gallagher Student Health & Special Risk	500 Victory Road Quincy, MA 02171 Website: www.gallagherstudent.com/tulane, click Help Center link
ID cards, benefits, claims, claims payments incurred & Tax forms	UnitedHealthcare Student Resources	P.O. Box 809025 Dallas, TX 75380 Phone 1-866-948-8472 Email: <u>gkclaims@uhcsr.com</u> Website: <u>www.uhcsr.com</u>
Preferred Provider Network	UnitedHealthcare Choice Plus Network	Phone: 1-866-948-8472 Website: www.gallagherstudent.com/tulane, click "Find a Doctor"
Participating pharmacies	United Healthcare Pharmacy Network	Phone: 1-855-828-7716 click "Pharmacy Program"
Voluntary Dental and Vision Plans	MetLife	Phone: 1-877-247-8817 Website: <u>Tulane Student Benefit Plans</u>
Worldwide assistance services (medical evacuation and repatriation)	UnitedHealthcare Global	Toll-free within the United States: 1-800-527-0218 Collect from outside of the United States: 1-410-453-6330 Email: assistance@UHCGlobal.com
Additional Student Assistance Programs	Student Assistance Program	Phone: 1-877-862-1172
Telehealth services	Healthiest You	Phone: 1-855-866-0895 Website: <u>www.telehealth4students.com</u>



Getting Started

How do I log into the portal to enroll in or waive the Tulane University sponsored Student Health Insurance Plan (T-SHIP)

- 1. Visit www.gallagherstudent.com/tulane.
- 2. Under "Profile," click "Log In" and enter your Tulane student login credentials.

How do I enroll?

- 1. Go to www.gallagherstudent.com/tulane.
- 2. Login under "Profile."
- 3. Click on the "Enroll" button under "Plan Summary."
- 4. Complete and submit the form by following the instructions.
- 5. Enrollment confirmation email will be sent.

How do I enroll my dependents? (Remove if there isn't dependent coverage)

Standard:

- 1. Go to www.gallagherstudent.com/tulane.
- 2. Follow the login Instructions.
- 3. Click on the "Enroll" button under "Plan Summary."
- 4. Follow the instructions to complete the form to:
 - a. Enter your "dependent spouse/partner" and/or "dependent children."
 - b. Upload supporting documentation.*
 - c. Enroll your dependents
- 5. You will be prompted to submit payment.
- 6. Once your dependents have been approved, you will receive an enrollment confirmation email.

You must purchase dependent insurance for the same coverage period as your own coverage; it can't be for a longer or shorter period than your own. For example, if you enroll for fall coverage, your dependents need to be enrolled for fall coverage; you wouldn't be able to enroll them for annual coverage. If you enroll for fall coverage and do not enroll your dependents at that time, you cannot enroll your dependents unless a qualifying event occurs.

*Note: If enrolling a dependent for the first time in T-SHIP, documentation needs to be uploaded at the time of submission. For example, a marriage certificate for a dependent spouse or birth certificate for a dependent child.



Waiving T-SHIP Coverage

<u>Domestic Students:</u> To be eligible to waive your T-SHIP, you must be currently enrolled in a health insurance plan that meets your school's waiver requirements.

Waiver requirements include being enrolled in a health insurance plan that is fully compliant with all provisions of the Affordable Care Act (ACA), requires you to have access to providers near campus and coverage for services beyond urgent and emergency services. Therefore, if you are enrolled in an out-of-state HMO or out-of-state Medicaid plan, your coverage will likely be limited — or unavailable — outside of your service area and will not meet your school's waiver requirements. If a claim is submitted before you have an approved waiver, you must stay enrolled in the plan.

<u>International Students:</u> You are enrolled on a mandatory basis and are not eligible to waive the student health plan.

Voluntary Students: You are not required to waive as you can enroll in T-SHIP on a voluntary basis, if desired.

How do I waive?

- 1. Go to www.gallagherstudent.com/tulane.
- 2. Follow the login instructions.
- 3. Click on the "Waive" button under "Plan Summary."
- 4. You will need your health insurance information.
- 5. Follow the instructions to complete the form.
- 6. A reference number will be emailed upon submission; however, final determination may take 24–48 hours.

Note: Your insurance information is required to complete the waiver form; you do not need to upload documents at the time of initial submission. You will receive an email notification if additional documents are needed.

Can I cancel the waiver form?

Yes, you can if it is prior to the waiver/enrollment deadline of August 15, 2025.

- 1. Go to www.gallagherstudent.com/tulane.
- 2. Follow the login instructions.
- 3. Navigate to "Account Details."
- 4. Click "Click Here to Rescind Your Waiver."
- 5. Click "Rescind My Waiver."

Note: Once waiver is rescinded, this action cannot be reversed. You may not edit your form after August 15, 2025.



If I waive, but then lose my coverage, can I enroll in T-SHIP or enroll my dependents if they lose coverage?

If you waive T-SHIP and then lose coverage, you can enroll in the plan. Losing coverage is categorized as a Qualifying Life Event. Other Qualifying Life Events include:

- Reaching the age limit of another health insurance plan.
- Involuntary loss of coverage from another health insurance plan.

You can only add eligible dependent(s) outside of the enrollment period if one of these qualifying event occurs:

- You get married
- · You have a child
- You get divorced
- Your dependent enters the country for the first time
- Your dependent loses coverage under another insurance plan

To initiate the Qualifying Life Event process:

- 1. Go to www.gallagherstudent.com/tulane.
- 2. Follow the login instructions.
- 3. Click on "Enroll-Qualifying Life Event."
- 4. Complete the online form and upload the required supporting document, such as the loss of coverage letter from your prior health insurance company showing your name and the last day of coverage.

Note: Read the form carefully as it contains very specific information on the Qualifying Life Event process.

Once enrolled, can I cancel? Get a refund?

<u>Domestic Students Only</u>: You may terminate your enrollment in T-SHIP before April 30 of the policy year if you experience one of the following qualifying events:

- You become eligible for the first time for health insurance as a dependent on your parents' or guardians' policy.
- You become eligible for the first time for health insurance through new employment or a change in employment.
- You become eligible for the first time for health insurance due to a change in marital status.



The new health insurance plan must meet Tulane's standards for comparable coverage*. You must complete and submit a termination request and submit supporting documentation proving first-time eligibility within 30 days of the qualifying event.

All Students (including International): You may also terminate T-SHIP for the following reasons:

- You are graduating at the end of the Fall semester; you may request to terminate the Spring/Summer coverage.
- You are entering the armed forces.
- You have been approved for a leave of absence.
- You have permanently withdrawn from the University.

How do I submit a Termination of Coverage Request?

- 1. Go to www.gallagherstudent.com/tulane.
- 2. Follow the login Instructions.
- 3. Navigate to "Account Details".
- 4. Click "Termination of Coverage".
- 5. Follow the instructions to complete the form. For additional help, please see screenshots included in the Appendix.

If approved, your T-SHIP coverage will terminate at the end of the month that it is being processed; and, you will receive a pro-rated refund (if applicable). For example, if you submit a termination request and are approved during the month of November, the coverage will be terminated as of 11/30/2025.

Note: If there are any claims submitted and paid by the carrier the plan may not be terminated.

Where can I get more information about my plan?

Go to www.gallagherstudent.com/tulane or Tulane University | United Healthcare Student Resources (uhcsr.com).

Have changes been made to this year's plan?

No changes were made to the plan for the 2025–2026 Policy Year.



Am I still covered while traveling? When studying abroad?

Yes, your plan covers you wherever you are. If you are enrolled in T-SHIP and paid the premium, you'll be covered. Your plan also provides you with 24-hour Worldwide Travel Assistance, which includes services ranging from a lost passport to helping with emergency medical assistance or arranging emergency medical evacuation or repatriation of remains. It's important to contact UnitedHealthcare Global Toll-free within the United States at 1-800-527-0218, or Collect from outside of the United States at 1-410-453-6330, before making arrangements on your own. Otherwise these services will not be covered.

Other information about seeking medical care abroad:

- Always keep your T-SHIP ID card with you.
- Save a copy of the plan brochure and/or bookmark your student health website.
- If you get sick while abroad, you will likely need to pay for your care first and then submit bills for reimbursement. Your covered expenses will likely be considered an out-of-network expense.
- Before you submit claims for reimbursement, have the itemized bill(s) translated into English.
 Also include a letter informing the claims administrator you already paid for the healthcare service and need to be reimbursed.
- Write your name, ID number, address and school name on your bill(s). This will help the claims company process your reimbursement request correctly and promptly.

Am I still covered after I graduate?

You are covered under your T-SHIP until the end of the policy period for which you are enrolled in T-SHIP and have paid your premium. Students graduating in December can remain covered until the end of the policy year (August 18, 2026). December graduates who wish to terminate T-SHIP due to graduation must submit a request to terminate your Spring/Summer coverage (please refer to "How do I submit a Termination of Coverage Request?") by December 31, 2025.

If you enrolled and paid for annual or Spring/Summer coverage and graduate in the Spring, you will be covered until the end of the policy year. You may be able to purchase a continuation plan. To learn more, go to www.gallagherstudent.com/tulane.



What other services are available to me through my T-SHIP?

The following services are also available to students:

Dental and/or Vision Insurance Plans are available to all students to purchase on a voluntary basis at an
additional cost. Go to www.aetnastudenthealth.com/tulane. All students are eligible to enroll, you do not have
to be enrolled in T-SHIP.

To learn more about the plan details for Aetna Dental PPO and/or Aetna Vision Preferred, click on Members | Aetna Student Health.

General Account Information

How do I obtain an ID card?

ID cards are usually available 5-7 business days after your enrollment is processed by UHCSR.

- 1. Go to www.uhcsr.com and enter the name of your school Tulane University.
- 2. Click on 'Login to My Account' (top right hand side).
- 3. Click 'Register now' if you haven't created an account or 'Sign in' if you have one.
- 4. Complete the registration form using your name, date of birth and student ID number.
- 5. Once logged in, you will have access to ID cards (online or by mail), claim information, explanation of benefits (EOBs) and other plan-related information.

How do I find a doctor?

- 1. Go to http://www.gallagherstudent.com/tulane.
- 2. Scroll down to the bottom of the landing page.
- 3. Click on "Find a Doctor".

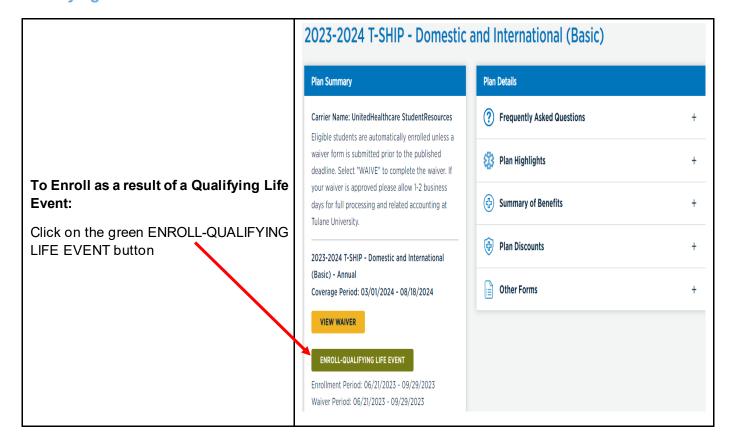
How do I find a pharmacy?

- 1. Go to http://www.gallagherstudent.com/tulane
- 2. Scroll down to the bottom of the landing page.
- 3. Click on "Pharmacy Program".




APPENDIX

Qualifying Life Event Screenshots



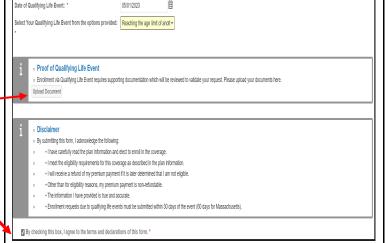


- Enter the date of the Qualifying Life Event (QLE), e.g. if you are losing coverage on 11/30/23, the QLE date is 12/1/23 since that is the first day that you are without coverage
- 2. Enter the type of QLE, e.g. Reaching the age limit of another Health Insurance Plan if you are turning 26



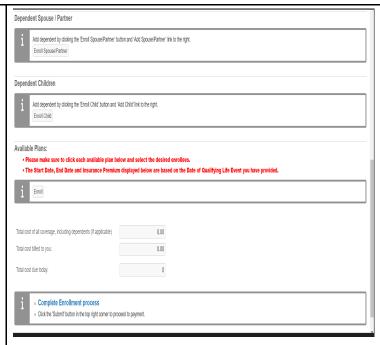
 You will need to upload supporting documentation, e.g. letter showing your last day of coverage and your name.

2. Click on the checkbox





- 1. Click on "Enroll Spouse/Partner" to add a spouse or Domestic Partner
- 2. Click on "Enroll Child" to add a dependent child or children
- 3. Click on "Enroll" to enroll in available plan
- 4. Save and continue
- 5. If enrolling dependents, you will be prompted for payment
- 6. Submit to complete





Termination of Coverage Screenshots

To initiative the <u>Terminate Coverage</u> process:

1. Under "Account Details", click on <u>Terminate</u> <u>Coverage</u>

Enrollment Status: Enrolled Waiver Status: <u>Approved</u>

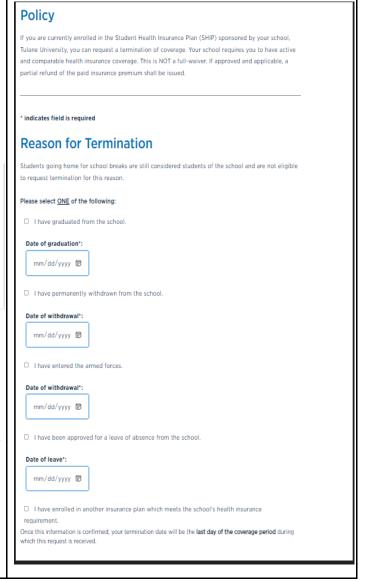
Petition to Add Status: Approved

Terminate Coverage

Verification of Coverage | Date generated:

04/02/2024 | Refresh VOC letter

- 2. Select the reason for termination, e.g.
 - a. Graduating
 - b. Withdrew from the school
 - c. Enter the armed forces
 - d. Approved Leave of Absence
 - e. Enrolled in another insurance plan that meets the school's health insurance requirement





Click the checkbox under "Refund

Acknowledgement"

- 2. Click on the green **SUBMIT** to complete
- 3. You will receive email notification that your request has been submitted.

NOTE: Uploading documentation is not required on the initial request. If additional information is needed, you will be notified.

Provide Verification of Coverage Letter

Uploading documents is not required on initial form submissions.

Upload Documents The acceptable file types are pdf, jpg, gif, png, jpeg

Choose Files No file chosen

Refund Acknowledgement

By checking this box, I understand that I am completing an early termination, NOT a full-waiver. If approved and applicable, a partial refund of the paid insurance premium shall be issued.

STUDENTS WITH INSURED DEPENDENTS:

- If your request is approved, termination of dependent coverage will coincide with your termination date
- · If applicable, refunds will be applied using your original payment method

Disclaimer

By submitting this coverage termination request, I certify that:

- I am currently covered and will continue to be covered throughout the year by the insurance company listed above;
- I have compared my current coverage with the school-sponsored plan and have determined them
 to be comparable;
- I understand that if this request is approved, I cannot enroll in the school's student insurance plan
 until the next policy year;
- I am responsible for the full cost of any medical claims that may be incurred after the date of termination;
- · The above information is true and accurate.

SUBMIT

BACK TO DASHBOARD

